

# 1. Why seawall environmental guidelines are needed for estuaries

- Seawalls have been used for a variety of purposes in estuaries over many years:
  - utilised with reclamation of bays
  - foreshore protection structures to armor the shore against erosion and prevent inundation of low lying areas
  - Provide easy boating access and associated with recreational pathways and promenades
- Hence, seawalls are now a dominant feature of urban estuaries e.g. Sydney Harbour

# 1. Why seawall environmental guidelines are needed for estuaries

- We expect the demand to build more and repair existing seawalls to increase with sea level rise (climate change) & aging of current seawalls
- Significant implications Seawalls result in the loss, fragmentation & degradation of important intertidal habitat such as saltmarsh >> impacts on species who utilise them
- Need to ensure that when new seawalls are built or old ones repaired they provide improved habitat and have less environmental impacts


# 2. Differences between natural and seawall-lined intertidal shores

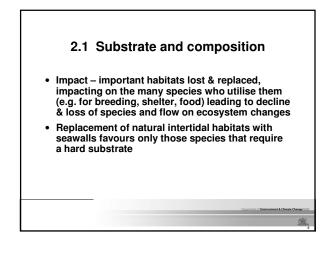
Three main groups of differences:

- 1. Substrate, composition and surface features including provision of microhabitats
- 2. Size and slope
- 3. Ability to act as buffers between terrestrial and aquatic environments

## 2.1 Substrate and composition Natural – provide a soft and highly diverse substrate of sediment and vegetation (saltmarsh, mangroves, mudflats, beaches) providing food, shelter, and habitat for range of organisms







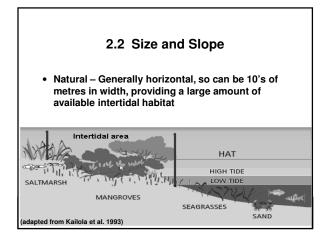
2.1 Provision of microhabitats


Natural rocky estuarine shores – microhabitats such as crevices, pools, & overhangs provide diverse and sheltered habitat types for species not commonly found on more exposed parts of rocky intertidal estuarine shores

## 2.1 Provision of microhabitats

- Seawalls little variety or complexity of habitat types, particularly those that retain water or moisture during low tide
- Impact reduction of species diversity







#### 2.2 Size and Slope

Impacts:

- · Less habitat means less species
- Many intertidal plants and animals have been shown to be strongly influenced by the slope of the substratum, and species type, abundance and behaviour can be different between vertical and horizontal shores

#### 2.3 Ability to act as buffers

- Natural estuary shores consist of wetlands that form a buffer between terrestrial & aquatic habitats
- Low sloping and dissipate energy from waves over a distance
- Prevent erosion, reduce currents, and encourage sediment deposition and accretion
- Filter overland runoff of pollutants
- Allows seagrass rack to be deposited and spread out over the intertidal shore where it naturally breaks down

#### 2.3 Ability to act as buffers


- Seawalls wetlands removed / eventually die off
- The ability to encourage sediment deposition and filtration of catchment runoff is lost and flow patterns can be changed - erosion exacerbated
- Sediment movement close to seawalls is increased & can result in loss of fine grain sediments from an increase in energy from wave reflection & currents:
  - impacts on adjacent seagrasses
  - can potentially alter benthic invertebrate and fish community composition of the area
- Floating wrack build ups and form mats in front of seawalls, which act as a barrier – impacts on seagrasses and sediments

## Techniques to improve the environmental value of seawalls in estuaries

- A variety of techniques for existing seawalls and building new seawalls from Australia and overseas
- Techniques to improve the environmental value of seawalls are in their infancy and as yet there is limited research (but some!) into relevant examples of enhancement techniques and their benefits
- Nevertheless, environmental rehabilitation projects utilising various seawall enhancement techniques from Australia and around the world are occurring with positive results


# Techniques for existing seawalls Providing estuarine vegetation such as mangroves directly in front of seawalls Providing a native vegetation riparian buffer landward of the seawall Providing artificial reef habitat immediately in front of seawalls Providing variation of texture and form on the seawall surface

# 3.1 Providing estuarine vegetation e.g. mangroves directly in front of seawalls When to Use – seawalls with adjacent shallow water, intertidal beaches / mud flats, or incorporated amongst loose boulder seawalls Not recommended if the exposed mud flat is recognised as important shorebird habitat Establish via transplanting seedlings, planting seeds, or can establish naturally in some cases Protection of mangrove seedlings with wave barriers important when establishing Benefits – important habitat, stabilises sediment in front of seawalls, provides toe protection, aesthetics



# 3.2 Providing a native vegetation riparian buffer landward of the seawall

- Where to Use directly behind the top of seawalls where available space and site constraints allow
- Benefits a source of food, shelter and habitat is created that benefits both terrestrial & aquatic species
- Estuarine water quality can also potentially be improved through filtration of pollutants in overland runoff before it enters an estuary
- May be issues with view maintenance depending on species chosen



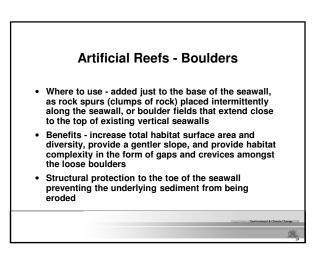
# 3.3 Providing artificial reef habitat immediately in front of seawalls


- Where to Use the estuary bed immediately in front of seawalls where relatively deep water
- Variety of materials can be used, from woody debris to artificial reef concrete structures
- These materials can provide a firm surface to allow attachment of organisms, and may also provide shade and refuge for small fish
- Should not be considered in situations where seagrasses have established in front of the seawall. In addition, it may not always be desirable to replace soft sediment habitat with artificial hard structures

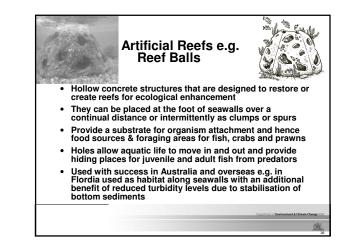
#### Artificial Reefs - Large Woody Debris (from Curtiss et al., 2006)

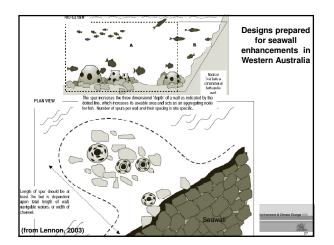
- As with use in rivers, potential habitat benefits
- Anchored to the bed in front of seawalls in relatively deeper water
- Replacement over time needs to be considered due to the wood breaking down (depends on wood size / type)
- Boating safety another consideration

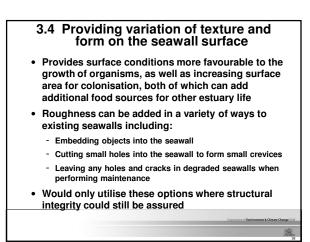


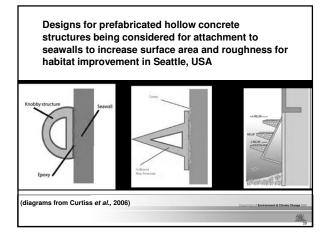


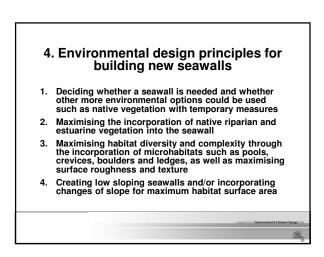






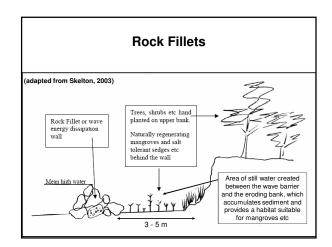


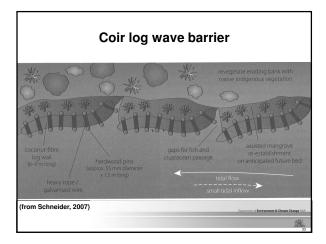




### 4.1 Deciding whether a seawall is needed


- For foreshore protection, 'softer' options utilising native vegetation and/or temporary structures should be considered first
- One successful softer option is using wave barriers and estuarine vegetation such as mangroves to stabilise the shoreline
- Wave barriers include "rock fillets", anchored timber logs/fences, temporary plastic mesh fencing, and coir logs
- These options have significant advantages over seawalls >> focused upon establishing a wide band of mangroves in front of the eroding bank, as well as upper bank revegetation

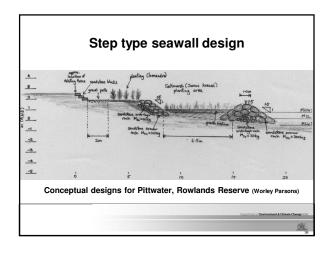


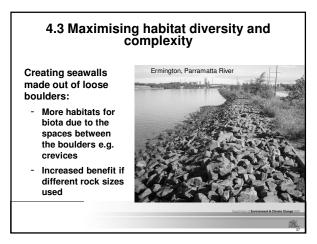


# 4.2 Maximising the use of native riparian and estuarine vegetation

- Native riparian vegetation can be used behind the seawall (as previously described) and estuarine vegetation as part of the seawall structure
- Step type seawall structure that incorporates a bench of estuarine vegetation that receives either daily or less frequent tidal inundation
- Similar to that of the rock fillets, where a front rock revetment is used for initial shoreline protection, except vegetation is established on a raised bench
- Two options cutting back into the existing shoreline to create the estuarine bench so that reclamation of the intertidal area is avoided, or creating the structure seaward of the existing shoreline










Not cementing between blocks where sandstone block seawalls are required, or indenting the cement:

> provides crevices important for protection of intertidal species

Increases surface area






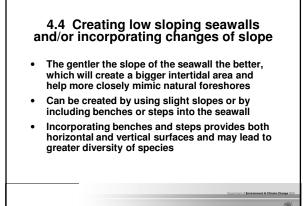



Building the seawall with materials most compatible with the natural environment:

- Materials that encourage settlement and growth of epibiota may provide additional food and natural refuge for fish e.g.
  - Untreated timber
- Rock (which occurs locally > sandstone)
- Concrete (only rough and textured)









## The End - Questions ?

Danny Wiecek Email: <u>daniel.wiecek@environment.nsw.gov.au</u> Phone: 9895 7630

鸆